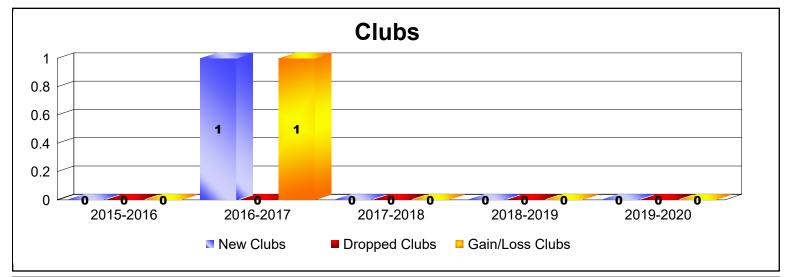
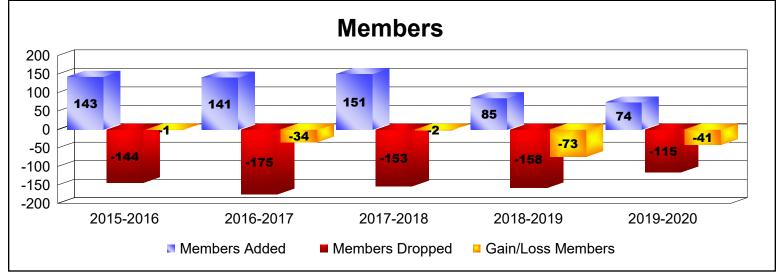
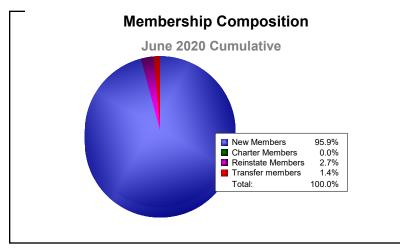
District 104 A

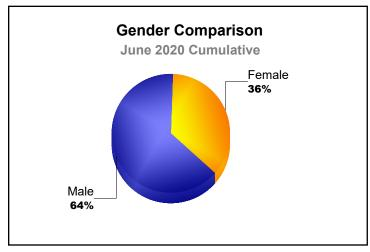
As of June 2020 Cumulative

Year	New Clubs	Dropped Clubs	Gain/ Loss Clubs	New Members	Charter Members	Reinstate Members	Transfer Members	Total Member Added	Total Members Dropped	Gain/ Loss Members
2015-2016	0	0	0	130	0	3	10	143	-144	-1
2016-2017	1	0	1	115	20	4	2	141	-175	-34
2017-2018	0	0	0	102	10	5	34	151	-153	-2
2018-2019	0	0	0	75	0	3	7	85	-158	-73
2019-2020	0	0	0	71	0	2	1	74	-115	-41
Average	0	0	0	99	6	3	11	119	-149	-30









MBR0065 Page 1 of 1 7/7/2020 3:45:22AM